#### **Active Schools**

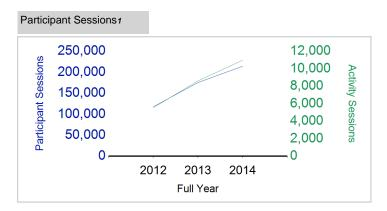
### Term Report: Dumfries & Galloway Council

Academic Year : 2014/2015, Term(s) : Full Year

### Putting Sport First

### **sport**scotland

the national agency for sport



	2012	2013	2014
	Full Year	Full Year	Full Year
Activity Sessions	5,547	8,613	10,976
% Purely voluntary	48%	57%	51%
Activity Session Blocks2	821	1,120	1,359
Avg Activity Sessions / Block3	6.8	7.7	8.1
Different Activities	42	42	44
Participant Sessions,	117,722	175,508	214,360
% Female	47%	43%	46%
Distinct Deliverers4	325	388	478
% Volunteers	79%	84%	86%
Qualified Volunteers	159	220	275
Secondary Pupils	24	50	48
Total Deliverer Sessions5	10,535	17,577	20,932
Avd Deliverers Sessions / Deliverer	32.4	45.3	43.8
School Club Links	1,653	2,389	1,969
Schools with at least 1link	120	120	119
Clubs with at least 1 link	102	131	125

1. Participant Sessions are the 'visits' pupils have made to activities. These figures do not represent the distinct pupils, and should only be taken as indicative of participation

2. Activities are recorded in ASMO as 'Activity Session Blocks' which describe a group who meet to take part in an activity.

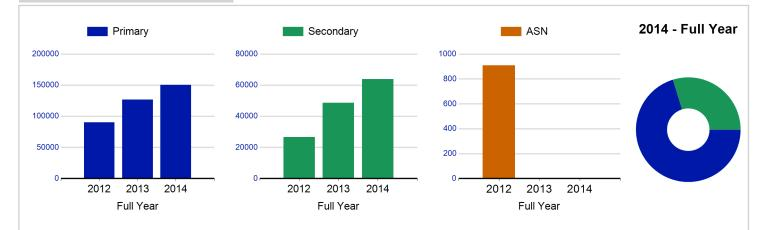
3. The Average Activity Sessions/Block figure shows the average length of a block (i.e. how many weeks did the average block run for?)

4. Distinct Deliverers are deliverers who have delivered at least one session of Active Schools supported activity across the selected year/term.

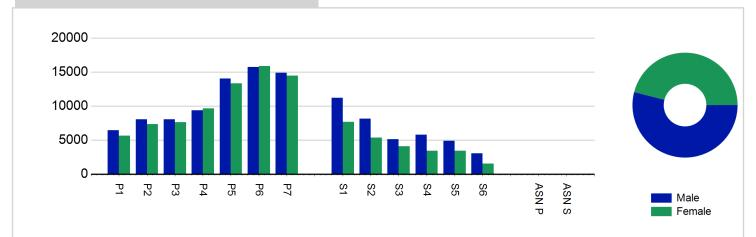
5. Deliverer Sessions are the 'visits' deliverers have made to activities. These figures do not represent the distinct deliverers, and should only be taken as indicative of delivery. Distinct deliverer information is only available at the local authority level.

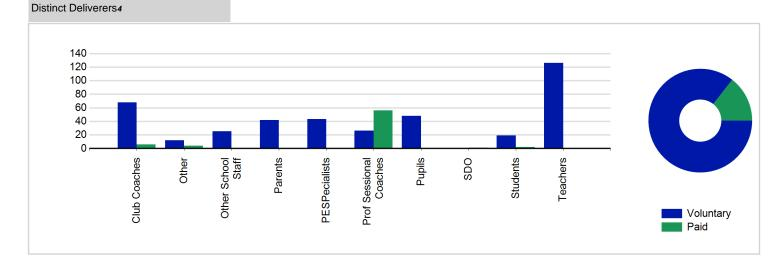
6. Figures with N/A are not available for the 2008-11 phase of Active Schools. Charts which refer to information pre 2011 will show a huge increase from 0 - this is because we cannot include any 2008-2011 data at this level.

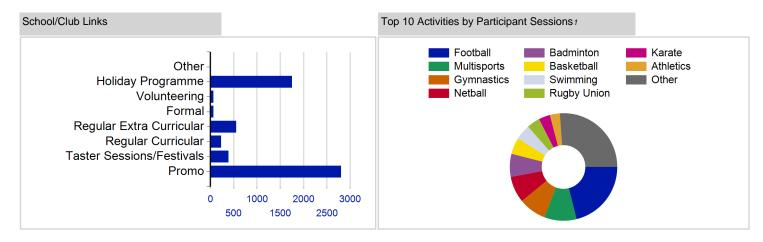
Participant Sessions1 by School Type



Participant Sessions 1 by Year Group and Gender







## Term Report: Dumfries & Galloway Council

Academic Year : 2014/2015, Term(s) : Full Year

#### **Putting Sport First**

# sportSCOtland the national agency for sport

Participant Sessions1 by Yeargroup and Gender				
	Male	Female		
P1	6,435	5,651		
P2	8,034	7,333		
P3	8,072	7,646		
P4	9,354	9,670		
P5	14,032	13,321		
P6	15,749	15,879		
P7	14,892	14,490		
S1	11,197	7,698		
S2	8,134	5,365		
S3	5,114	4,113		
S4	5,806	3,428		
S5	4,871	3,453		
S6	3,068	1,555		
ASN P	0	0		
ASN S	0	0		
Total	114,758	99,602		

Distinct Deliverers4 byType		
	Paid	Voluntary
Parents	0	42
Teachers	0	126
PESPecialists	0	43
Other School Staff	0	25
Club Coaches	6	68
Prof Sessional Coaches	56	26
Students	2	19
Pupils	0	48
SDO	1	0
Other	4	12
Total	69	409